


#### STATE OF OKLAHOMA OFFICE OF THE STATE AUDITOR & INSPECTOR

M N G

# OKLAHOMA HORSE RACING COMMISSION STATISTICAL AUDIT REPORT OF GAMING OPERATIONS

BLUE RIBBON DOWNS RACINO, WILL ROGERS DOWNS AND REMINGTON PARK

**OCTOBER 2006** 



JEFF A. McMahan, CFE Oklahoma State Auditor & Inspector OKLAHOMA HORSE RACING COMMISSION
STATISTICAL REPORT OF GAMING OPERATIONS
BLUE RIBBON DOWNS RACINO, WILL ROGERS DOWNS
AND REMINGTON PARK
OCTOBER 2006

This publication is printed and issued by the State Auditor and Inspector as authorized by 74 O.S. 2001, § 212 and 74 O.S. 2001, § 3105. Forty copies have been prepared and distributed at a cost of \$81.95. Copies have been deposited with the Publications Clearinghouse of the Oklahoma Department of Libraries.



Jeff A. McMahan State Auditor and Inspector

November 13, 2006

#### TO THE MEMBERS OF THE OKLAHOMA HORSE RACING COMMISSION

Transmitted herewith is the Statistical Report of Gaming Operations for Blue Ribbon Downs Racino, Will Rogers Downs and Remington Park for the month of October 2006, which is the result of our monitoring and data accumulation.

We wish to take this opportunity to express our appreciation for the assistance and cooperation extended to our office during this time.

The Office of the State Auditor and Inspector is committed to serve the public interest by providing independent oversight by issuing reports that serve as a management tool to the state. Our goal is to ensure a government, which is accountable to the people of the State of Oklahoma.

Sincerely,

State Auditor and Inspector

## OKLAHOMA HORSE RACING COMMISSION STATISTICAL REPORT OF GAMING OPERATIONS BLUE RIBBON DOWNS RACINO, WILL ROGERS DOWNS AND REMINGTON PARK FOR THE MONTH OF OCTOBER 2006

#### **TABLE OF CONTENTS**

	Page
STATE AUDITOR AND INSPECTOR LETTER	
STATISTICAL REPORT OF GAMING OPERATIONS	Ę



Jeff A. McMahan State Auditor and Inspector

#### TO THE MEMBERS OF THE OKLAHOMA HORSE RACING COMMISSION

We compiled the information presented in this report from the statistical data obtained from the gaming vendors and licensees located at Blue Ribbon Downs Racino, Will Rogers Downs and Remington Park for the month of October 2006.

We were not engaged to perform an audit in accordance with generally accepted auditing standards, the objective of which would be the expression of an opinion on specified elements or accounts. Accordingly, we do not express such an opinion. This report relates only to the procedures specified above and does not extend to any financial statements of the racetracks or racinos taken as a whole.

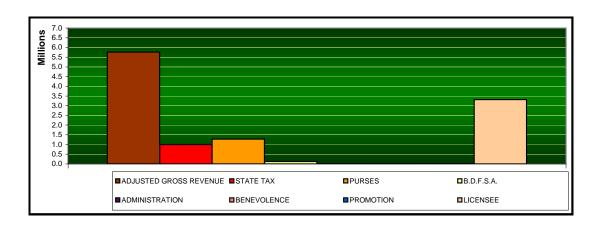
In planning and performing these procedures, we considered the internal control structure of the gaming departments; however, our procedures were substantially less in scope than the procedures we would have applied if we had been engaged to express an opinion on the internal controls. Accordingly, we do not express an opinion on their internal control structure.

Sincerely,

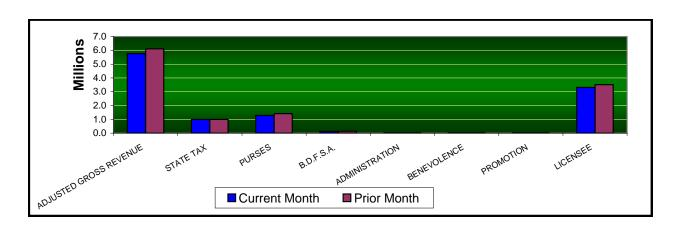
JEFF A. McMAHAN, CFE State Auditor and Inspector

November 9, 2006

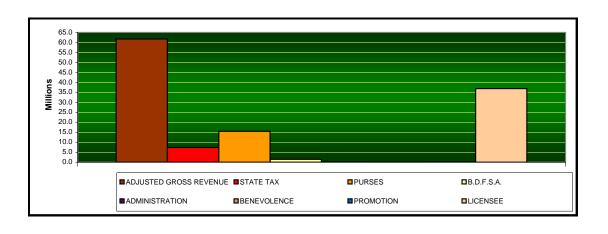
		BLUE RIBBON	WILL ROGERS	REMINGTON
	<u>TOTAL</u>	<b>DOWNS</b>	<b>DOWNS</b>	<u>PARK</u>
Gaming Days This Month	93	31	31	31
Opening Date		10/17/05	12/09/05	11/21/05
Adjusted Gross Revenue	\$5,761,511.4 <u>5</u>	\$314,652.61	<b>\$1,191,685.53</b>	<b>\$</b> 4,255,173.31
State Tax				
Higher Education Trust Fund	120,200.21	3,775.83	14,300.22	102,124.16
Education Reform	881,468.26	27,689.43	104,868.33	748,910.50
Purse Fund				
Purses_				
Thoroughbred	623,530.65	31,327.60	121,474.50	470,728.55
Quarterhorse	576,457.79	31,327.60	121,474.50	423,655.69
Paint & Appaloosa	81,028.87	6,961.69	26,994.33	47,072.85
Breeding Development Fund				
Special Account				
Thoroughbred	63,409.90	3,185.86	12,353.34	47,870.70
Quarterhorse	58,622.83	3,185.86	12,353.34	43,083.63
Paint & Appaloosa	8,240.23	707.97	2,745.19	4,787.07
<u>Administration</u>				
Thoroughbred	7,045.54	353.98	1,372.59	5,318.97
Quarterhorse	6,513.64	353.98	1,372.59	4,787.07
Paint & Appaloosa	915.59	78.67	305.02	531.90
<u>Benevolence</u>				
Thoroughbred	3,522.77	176.99	686.30	2,659.48
Quarterhorse	3,256.82	176.99	686.30	2,393.53
Paint & Appaloosa	457.79	39.33	152.51	265.95
<u>Promotions</u>				
Thoroughbred	7,045.54	353.98	1,372.59	5,318.97
Quarterhorse	6,513.64	353.98	1,372.59	4,787.07
Paint & Appaloosa	915.59	78.67	305.02	531.90
Licensee	\$3,312,365.79	\$204,524.20	\$767,496.27	\$2,340,345.32



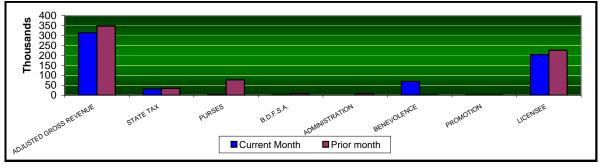
	TOTAL	PRIOR MONTH	% CHANGE	PRIOR YEAR	% CHANGE
Gaming Days	93	90	3.33%	15	500.00%
Opening Date					
Adjusted Gross Revenue	\$5,761,511.45	\$6,109,849.52	-5.70%	\$200,052.91	2954.12%
State Tax					
Higher Education Trust Fund	120,200.21	119,151.17	0.88%	2,400.63	4863.33%
Education Reform	881,468.26	873,775.23	0.88%	17,604.66	4863.32%
Purse Fund					
Purses					
Thoroughbred	623,530.65	690,886.35	-9.75%	19,917.76	3368.70%
Quarterhorse	576,457.79	637,343.86	-9.55%	19,917.76	3099.88%
Paint & Appaloosa	81,028.87	88,089.48	-8.02%	4,426.18	1890.19%
Breeding Development Fund					
Special Account					
Thoroughbred	63,409.90	70,259.62	-9.75%	2,025.53	3368.70%
Quarterhorse	58,622.83	64,814.63	-9.55%	2,025.53	3099.88%
Paint & Appaloosa	8,240.23	8,958.26	-8.02%	450.12	1890.19%
<u>Administration</u>					
Thoroughbred	7,045.54	7,806.62	-9.75%	225.06	3368.68%
Quarterhorse	6,513.64	7,201.62	-9.55%	225.06	3099.87%
Paint & Appaloosa	915.59	995.37	-8.02%	50.02	1889.94%
<u>Benevolence</u>					
Thoroughbred	3,522.77	3,903.32	-9.75%	112.54	3368.38%
Quarterhorse	3,256.82	3,600.82	-9.55%	112.54	3099.59%
Paint & Appaloosa	457.79	497.68	-8.02%	25.00	1890.72%
<u>Promotions</u>					
Thoroughbred	7,045.54	7,806.62	-9.75%	225.06	3368.68%
Quarterhorse	6,513.64	7,201.62	-9.55%	225.06	3099.87%
Paint & Appaloosa	915.59	995.37	-8.02%	50.02	1889.94%
Licensee	\$3,312,365.79	\$3,516,561.88	-5.81%	\$130,034.40	2604.33%



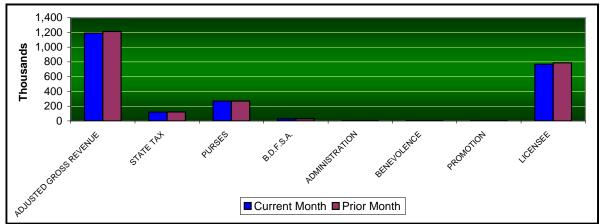
		BLUE RIBBON	WILL ROGERS	REMINGTON
	<u>TOTAL</u>	<b>DOWNS</b>	<b>DOWNS</b>	<u>PARK</u>
Gaming Days This Year	850	273	304	273
Opening Date		10/17/05	12/09/05	11/21/05
Adjusted Gross Revenue	<u>\$61,715,832.19</u>	<u>\$4,228,246.78</u>	<u>\$10,141,986.57</u>	<u>\$47,345,598.84</u>
State Tax				
Higher Education Trust Fund	888,737.17	50,738.96	121,703.83	716,294.38
Education Reform	6,517,405.94	372,085.72	892,494.82	5,252,825.40
Purse Fund				
Purses				
Thoroughbred	7,556,170.55	420,974.83	1,012,588.84	6,122,606.88
Quarterhorse	6,943,909.86	420,974.83	1,012,588.84	5,510,346.19
Paint & Appaloosa	930,830.39	93,549.96	225,019.75	612,260.68
Breeding Development Fund				
Special Account				
Thoroughbred	768,424.11	42,811.00	102,975.13	622,637.98
Quarterhorse	706,160.34	42,811.00	102,975.13	560,374.21
Paint & Appaloosa	94,660.72	9,513.56	22,883.38	62,263.78
<u>Administration</u>				
Thoroughbred	85,380.41	4,756.76	11,441.66	69,181.99
Quarterhorse	78,462.20	4,756.76	11,441.66	62,263.78
Paint & Appaloosa	10,517.91	1,057.08	2,542.61	6,918.22
<u>Benevolence</u>				
Thoroughbred	42,690.26	2,378.39	5,720.86	34,591.01
Quarterhorse	39,231.15	2,378.39	5,720.86	31,131.90
Paint & Appaloosa	5,258.93	528.52	1,271.31	3,459.10
<u>Promotions</u>				
Thoroughbred	85,380.41	4,756.76	11,441.66	69,181.99
Quarterhorse	78,462.20	4,756.76	11,441.66	62,263.78
Paint & Appaloosa	10,517.91	1,057.08	2,542.61	6,918.22
Licensee	\$36,873,631.72	\$2,748,360.42	\$6,585,191.95	\$27,540,079.35



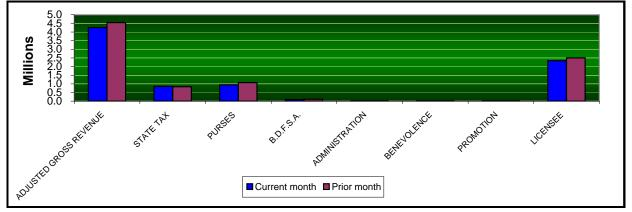
Blue Ribbon Downs	CURRENT	PRIOR	%	PRIOR	% CHANCE
Gaming Days Opening Date	MONTH 31 10/17/2005	<b>MONTH</b> 30	<u>CHANGE</u> 3.33%	<u>YEAR</u> 15	100.00%
Adjusted Gross Revenue	\$314,652.61	\$347,780.74	-9.53%	\$200,052.91	73.84%
State Tax					
Higher Education Trust Fund	3,775.83	4,173.37	-9.53%	2,400.63	73.84%
Education Reform	27,689.43	30,604.71	-9.53%	17,604.66	73.84%
Purse Fund					
Purses					
Thoroughbred	31,327.60	34,625.92	-9.53%	19,917.76	73.84%
Quarterhorse	31,327.60	34,625.92	-9.53%	19,917.76	73.84%
Paint & Appaloosa	6,961.69	7,694.65	-9.53%	4,426.18	73.84%
Breeding Development Fund					
Special Account					
Thoroughbred	3,185.86	3,521.28	-9.53%	2,025.53	73.84%
Quarterhorse	3,185.86	3,521.28	-9.53%	2,025.53	73.84%
Paint & Appaloosa	707.97	782.51	-9.53%	450.12	73.84%
Administration					
Thoroughbred	353.98	391.25	-9.53%	225.06	73.84%
Quarterhorse	353.98	391.25	-9.53%	225.06	73.84%
Paint & Appaloosa	78.67	86.95	-9.52%	50.02	73.83%
Benevolence					
Thoroughbred	176.99	195.63	-9.53%	112.54	73.83%
Quarterhorse	176.99	195.63	-9.53%	112.54	73.83%
Paint & Appaloosa	39.33	43.46	-9.50%	25.00	73.84%
<u>Promotions</u>					
Thoroughbred	353.98	391.25	-9.53%	225.06	73.84%
Quarterhorse	353.98	391.25	-9.53%	225.06	73.84%
Paint & Appaloosa	78.67	86.95	-9.52%	50.02	73.83%
Licensee	\$204,524.20	\$226,057.48	-9.53%	\$130,034.40	73.84%

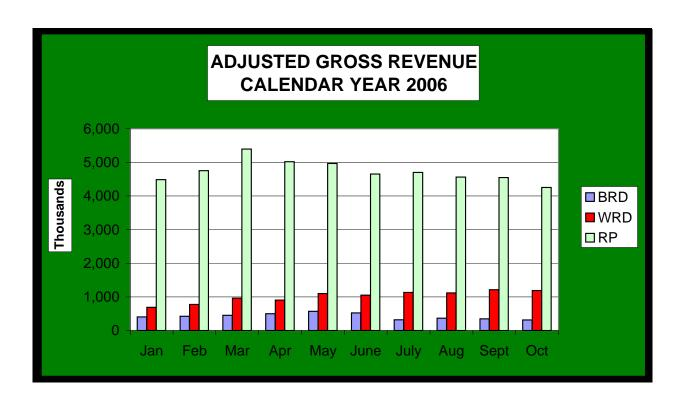


Will Rogers Downs	CURRENT MONTH	PRIOR MONTH	% CHANGE	PRIOR YEAR	% CHANGE
Gaming Days	<u>МОНТН</u> 31	30	3.33%	0	0.00%
Opening Date	12/09/05	00	0.0070	Ü	0.0070
opog zato	, 00, 00				
Adjusted Gross Revenue	\$1,191,685.53	\$1,213,665.63	-1.81%	\$0.00	0.00%
State Tax					
Higher Education Trust Fund	14,300.22	14,563.99	-1.81%	0.00	0.00%
Education Reform	104,868.33	106,802.58	-1.81%	0.00	0.00%
Duran Fund					
Purse Fund Purses					
Thoroughbred	121,474.50	120,835.58	0.53%	0.00	0.00%
Quarterhorse	121,474.50	120,835.58	0.53%	0.00	0.00%
Paint & Appaloosa	26,994.33	26,852.35	0.53%	0.00	0.00%
Breeding Development Fund	20,994.55	20,032.33	0.5576	0.00	0.0076
Special Account					
Thoroughbred	12,353.34	12,288.36	0.53%	0.00	0.00%
Quarterhorse	12,353.34	12,288.36	0.53%	0.00	0.00%
Paint & Appaloosa	2,745.19	2,730.75	0.53%	0.00	0.00%
Administration	,	,			
Thoroughbred	1,372.59	1,365.37	0.53%	0.00	0.00%
Quarterhorse	1,372.59	1,365.37	0.53%	0.00	0.00%
Paint & Appaloosa	305.02	303.42	0.53%	0.00	0.00%
Benevolence					
Thoroughbred	686.30	682.69	0.53%	0.00	0.00%
Quarterhorse	686.30	682.69	0.53%	0.00	0.00%
Paint & Appaloosa	152.51	151.72	0.52%	0.00	0.00%
<u>Promotions</u>					
Thoroughbred	1,372.59	1,365.37	0.53%	0.00	0.00%
Quarterhorse	1,372.59	1,365.37	0.53%	0.00	0.00%
Paint & Appaloosa	305.02	303.42	0.53%	0.00	0.00%
Licensee	\$767,496.27	\$788,882.66	-2.71%	\$0.00	0.00%



Remington Park	CURRENT	PRIOR	%	PRIOR	%
Gaming Days	<u>MONTH</u> 31	<u>MONTH</u> 30	<u>CHANGE</u> 3.33%	<u>YEAR</u> 0	0.00%
Opening Days	11/21/05	30	3.3370	O	0.0070
Opening Date	11/21/00				
Adjusted Gross Revenue	\$4,255,173.31	\$4,548,403.15	-6.45%	\$0.00	0.00%
State Tax					
Higher Education Trust Fund	102,124.16	100,413.81	1.70%	0.00	0.00%
Education Reform	748,910.50	736,367.94	1.70%	0.00	0.00%
Purse Fund					
Purses					
Thoroughbred	470,728.55	535,424.85	-12.08%	0.00	0.00%
Quarterhorse	423,655.69	481,882.36	-12.08%	0.00	0.00%
Paint & Appaloosa	47,072.85	53,542.48	-12.08%	0.00	0.00%
Breeding Development Fund					
Special Account					
Thoroughbred	47,870.70	54,449.98	-12.08%	0.00	0.00%
Quarterhorse	43,083.63	49,004.99	-12.08%	0.00	0.00%
Paint & Appaloosa	4,787.07	5,445.00	-12.08%	0.00	0.00%
<u>Administration</u>					
Thoroughbred	5,318.97	6,050.00	-12.08%	0.00	0.00%
Quarterhorse	4,787.07	5,445.00	-12.08%	0.00	0.00%
Paint & Appaloosa	531.90	605.00	-12.08%	0.00	0.00%
<u>Benevolence</u>					
Thoroughbred	2,659.48	3,025.00	-12.08%	0.00	0.00%
Quarterhorse	2,393.53	2,722.50	-12.08%	0.00	0.00%
Paint & Appaloosa	265.95	302.50	-12.08%	0.00	0.00%
<u>Promotions</u>					
Thoroughbred	5,318.97	6,050.00	-12.08%	0.00	0.00%
Quarterhorse	4,787.07	5,445.00	-12.08%	0.00	0.00%
Paint & Appaloosa	531.90	605.00	-12.08%	0.00	0.00%
Licensee	\$2,340,345.32	\$2,501,621.74	-6.45%	\$0.00	0.00%







## OFFICE OF THE STATE AUDITOR & INSPECTOR 2300 NORTH LINCOLN BOULEVARD, ROOM 100 OKLAHOMA CITY, OKLAHOMA 73105-4896 405-521-3495

WWW.SAI.STATE.OK.US